National Center for Emerging and Zoonotic Infectious Diseases

Emerging Fungal Infections: Environmental Changes Bring About New Challenges

Tom Chiller MD MPHTM Chief, Mycotic Diseases Branch

Hosted by Martin Kiernan martin@webbertraining.com

www.webbertraining.com





Fungal Kingdom

- ~ 5,000,000 species ~ 300 cause human disease.
- New species could emerge as pathogens, and they do every year!



We live in gentle balance with the environment





Current Situation

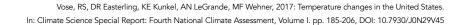
- This period is now the warmest in the history of modern civilization.
- Human activities are the dominant cause of the observed warming since the mid-20th century.
- Researchers around the world have published thousands of studies that document changes



Vose, RS, DR Easterling, KE Kunkel, AN LeGrande, MF Wehner, 2017: Temperature changes in the United States. In: Climate Science Special Report: Fourth National Climate Assessment, Volume I. pp. 185-206, DOI: 10.7930/J0N29V45

What to Expect

 By 2050, annual average temperatures in the U.S. are expected to be about 2.5°F hotter than they were, on average, from 1976 to 2005.




Anticipated Trends

- Longer and warmer summers
- Shorter and milder winters
- Fewer frost days
- More intense heat waves; less intense cold waves
- More extreme and unpredictable weather events

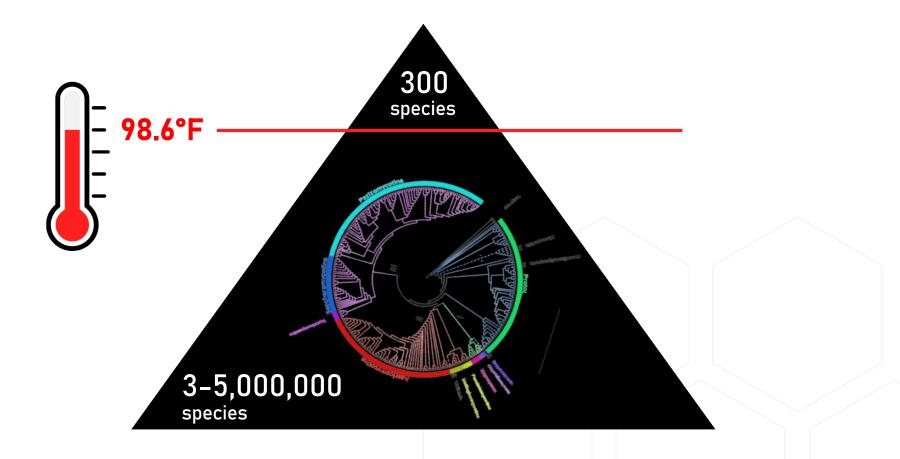


Vose, RS, DR Easterling, KE Kunkel, AN LeGrande, MF Wehner, 2017: Temperature changesin the United States. In: Climate Science Special Report: Fourth National Climate Assessment, Volume I. pp. 185-206, DOI: 10.7930/J0N29V45

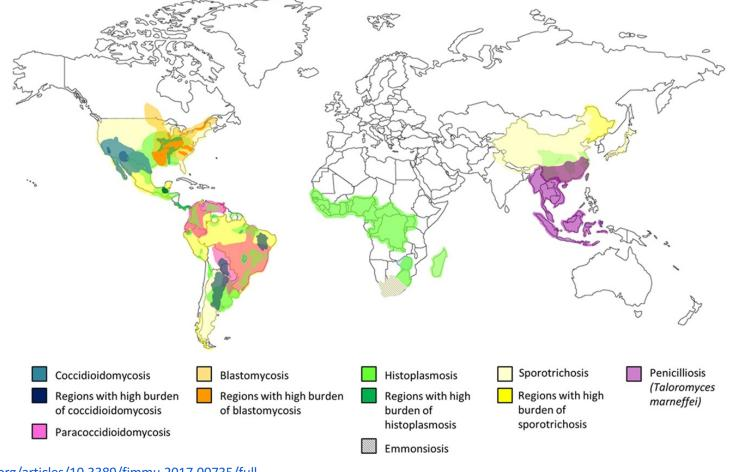
Disease-causing fungi are inextricably linked to our environment



Few fungi can grow at 98.6°F (37 °C)



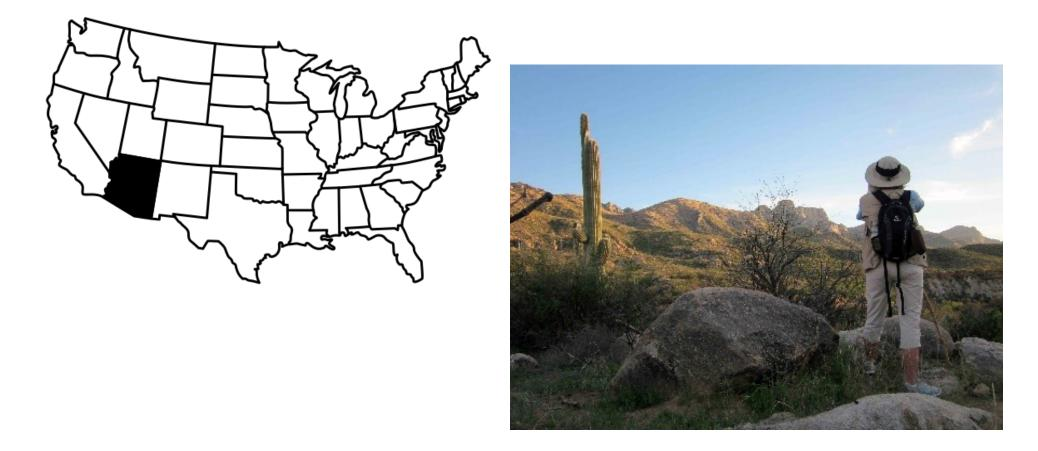
The Endemic Fungi (Geographic)



https://www.frontiersin.org/articles/10.3389/fimmu.2017.00735/full



Case example: Laura in Arizona



June 2020, Laura (38 and healthy) trouble breathing









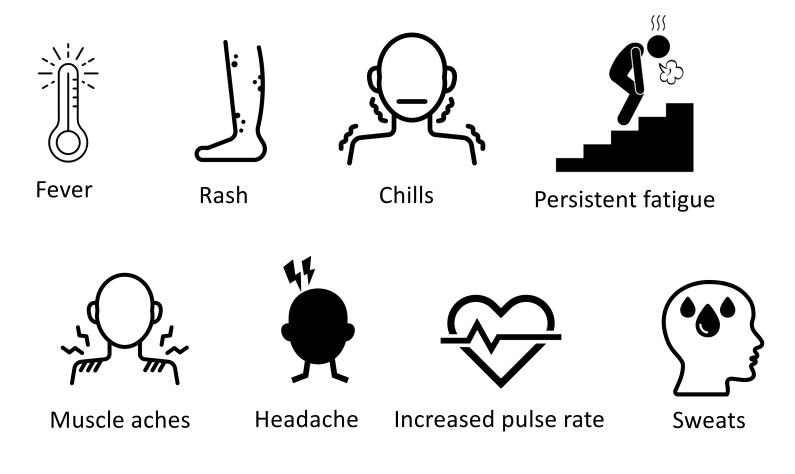
Fever

Rash

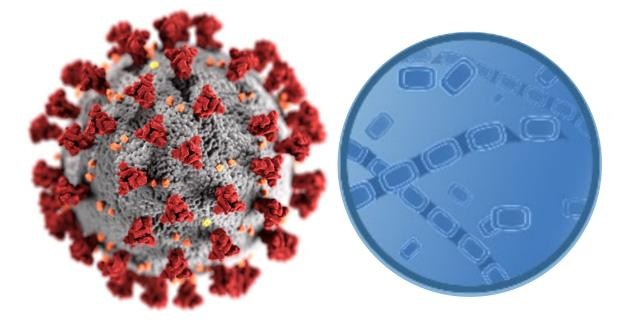
Chills

Persistent fatigue

June 2020, Laura (38 and healthy) trouble breathing



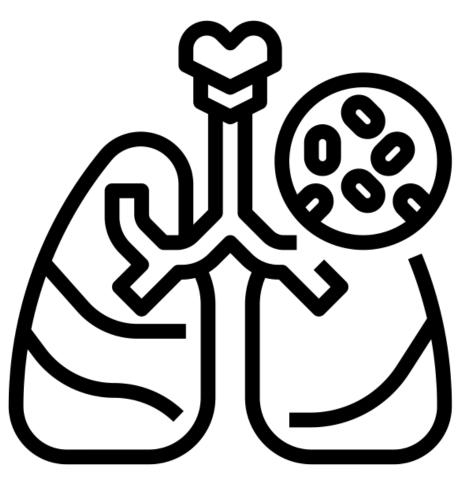
Fungal Diseases in the COVID Era: Hiding in Plain Sight



- Three negative SARS-CoV-2 tests
- Strict home isolation
- Tested negative for Valley fever

A month later, still feeling poorly

- Two courses of antibacterials didn't help
- Physician friend in Atlanta suggested testing for Valley fever again



Laura had Valley fever



https://www.cdc.gov/fungal/personalstories/laura.html

Not all that coughs is COVID

COUGH? FEVER? EXHAUSTED?

If you live in or have traveled to the Southwest, ask your doctor about Valley fever.

www.cdc.gov/fungal



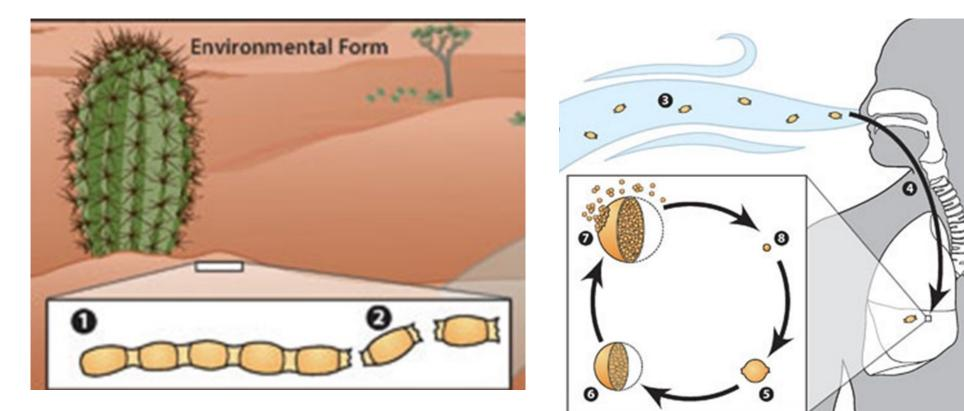
Coccidioides immitis and Coccidioides posadasii



Dimorphic Fungi Two Forms "Valley Fever"

25° Infectious **37°** Not infectious

Biology of *Coccidioides*



Environmental form

Host-associated form

Ecological niche

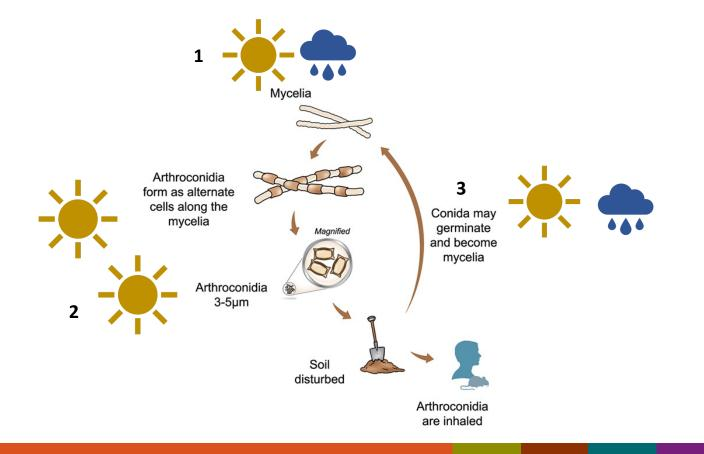
• Soil?

• Rodents/rodent habitats?





Interannual variation in precipitation (drought) and temperature correlated with seasonal anomalies

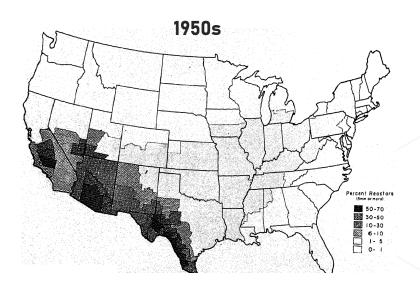


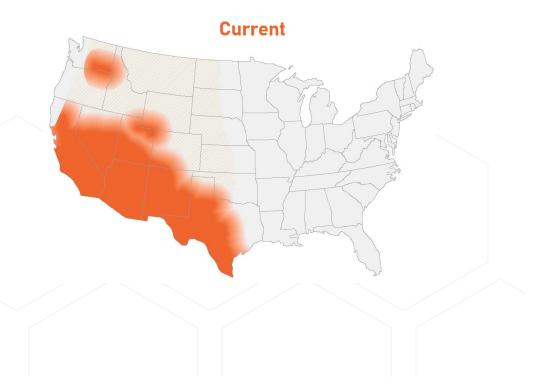
Combination of extreme climate events are leading to more people at risk for Valley Fever



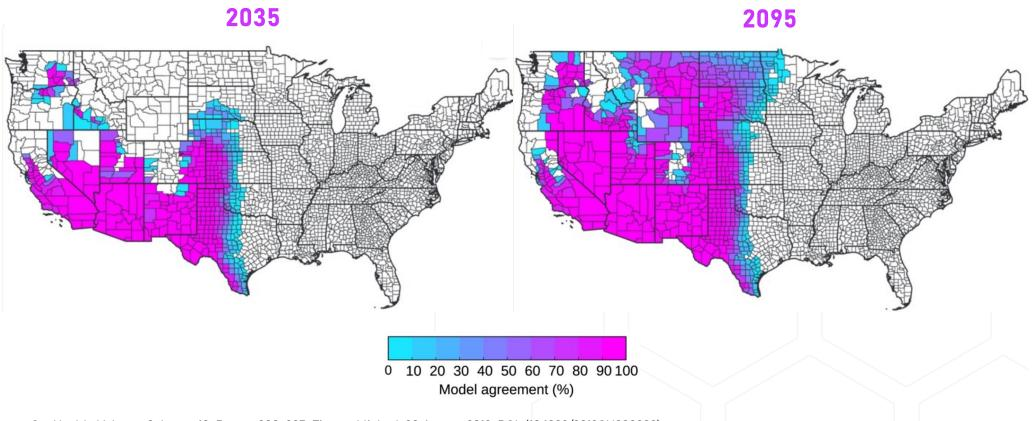
Coccidioides species primarily endemic to Southwestern United States

Areas of endemicity





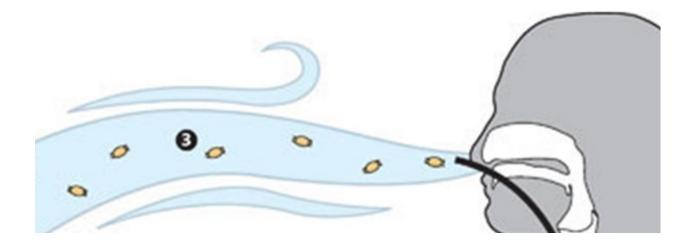
Climate modeling analyzing temperature and precipitation patterns predicts expansion of Valley Fever endemic range




GeoHealth, Volume: 3, Issue: 10, Pages: 308-327, First published: 30 August 2019, DOI: (10.1029/2019GH000209)

Coccidioides in the air?

- Seasonal variation?
- Geographic distribution?
- Weather events?
- Climate change?
- Construction?



CocciWatch: *Coccidioides* environmental surveillance via air sampling, Arizona and California



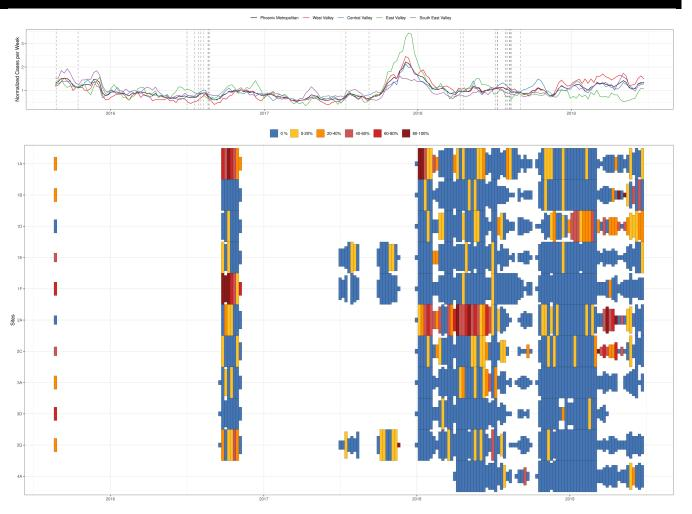


ID ATMOSA

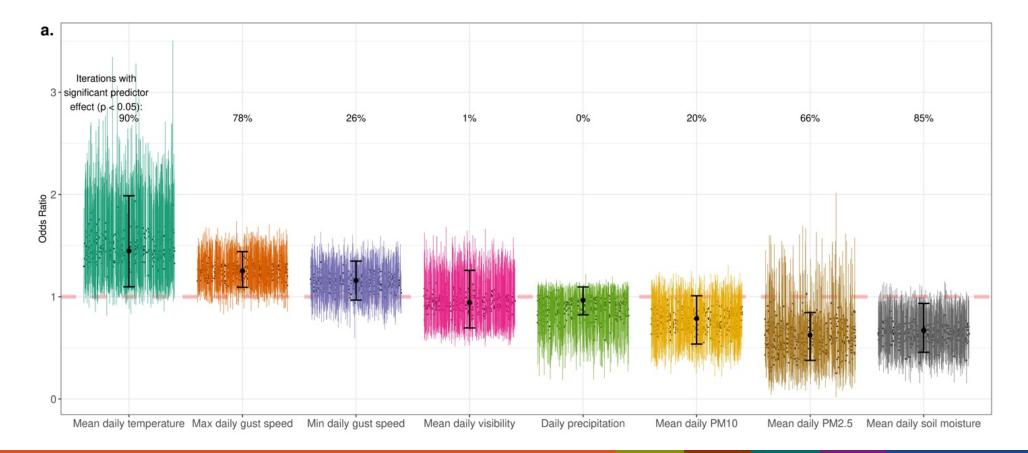
NDAF

CocciWatch-Surveillance conclusions

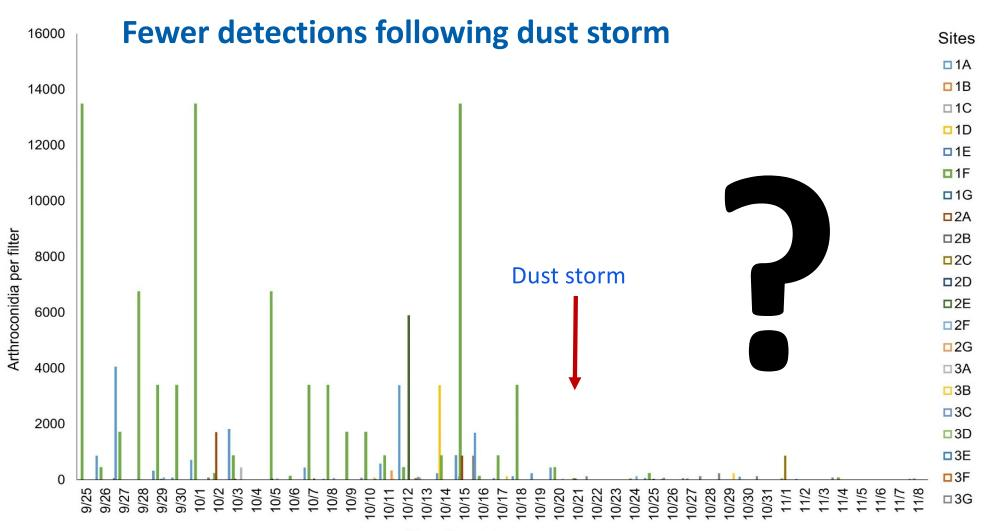
- High variance in prevalence across space and time suggesting that risk is spatially and temporally variable.
 - Supported by ecology-Coccidioides must be introduced into the soil and then aerosolized.
- Local drivers influence site prevalence.
 - Specific weather patterns?
 - Soil disturbance?
 - Land cover around sites?



Effect of daily environmental measures on filter prevalence across the study period







Sampling dates

Wildfire smoke as a potential source of Valley Fever? Emerging field of pyroaerobiology

PERSPECTIVE | EPIDEMIOLOGY Science

Wildfire smoke, a potential infectious agent

LEDA N. KOBZIAR AND GEORGE R. THOMPSON III



Wildfires launch microbes into the air. How big of a health risk is that?



Fire Fighters – Coccidioidomycosis



Preventing Work-related Valley Fever in Wildland Firefighters

Digging a fire line disturbs soil that may contain cocci spores



Sporotrichosis (Schenckii)

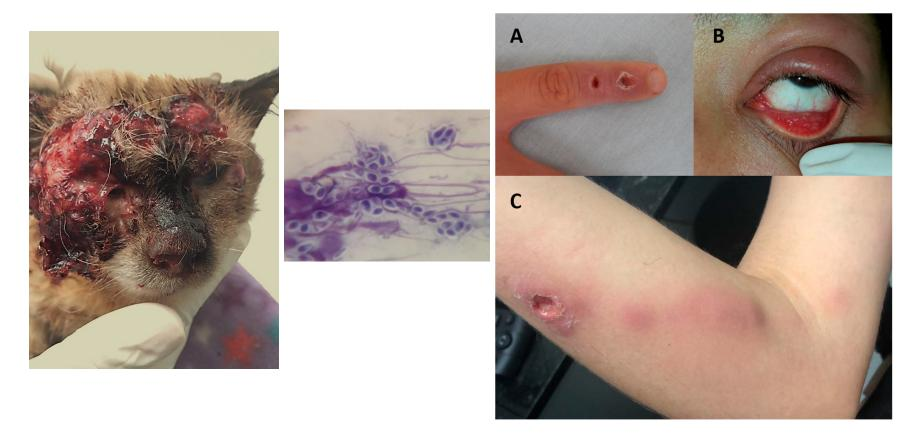
- Anecdotally called "Rose grower's disease"
- Found on decaying plant matter and in peat and sphagnum moss
- Associated with animal scratches or bites





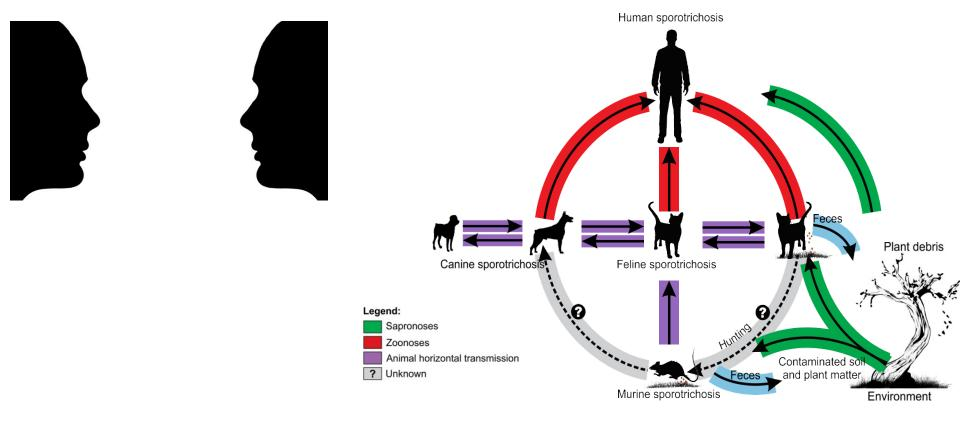


New Species Emerges: *Sporothrix brasiliensis*: Zoonotic Disease with Cats



Rodrigues AM et al. 2016. PLoS Pathogens.

Dimorphic fungus: Transmissible in <u>Yeast</u> and Mold Phase!



Rodrigues AM et al. 2016. PLoS Pathogens.

Sick cats may splash infectious yeast cells when shaking the head...



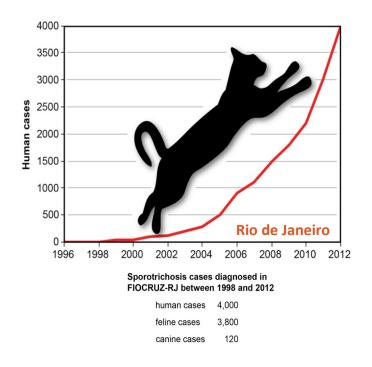




Cats act as a perfect source for the transmission of the disease

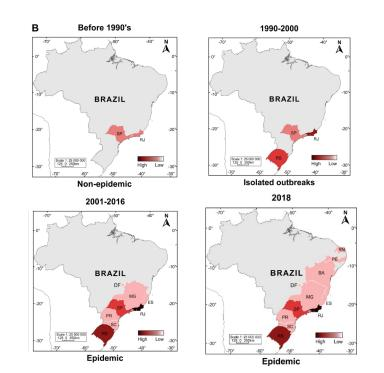


Rapidly Emerged in Brazil



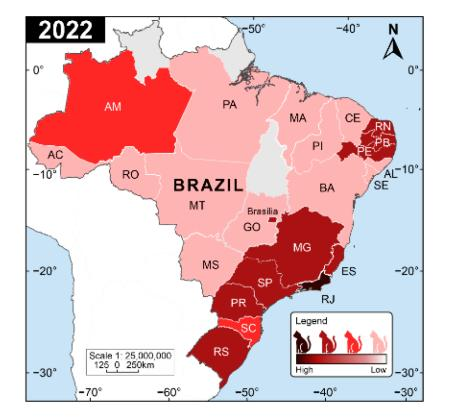
And recently reported from Argentina

Queiroz-Telles, Fahal, Falci, Carceres, Chiler, & Pasqualotto. Lancet Infec Dis 2017



Gremião et al. (2017), PLoS Pathog. 13(1): e1006077.

Cat-transmitted sporotrichosis is spreading rapidly in Brazil



Messias Rodrigues et al. 2022. J. Fungi

Where is this species located?

Brazilian epidemic in cats is caused by a single species, the fungus *Sporothrix brasiliensis*. Until recently , this species was geographically restricted to Brazil. Reports now in neighboring countries

Colombia, Paraguay, Bolivia and Argentina



Anderson et al Emerging Microbes & Infections, 2014

Cases are increasingly reported beyond Brazil

associación aspertinas asimicrobiología

Revista Argentina de Microbiología

Letter to the Littlor Sporothrix brasiliensis: A growing hazard in the Northern area of Buenos Aires Province? Sporothrix brasiliensis: ¿una amenaza creciente en la región norte de la provincia de Buenos Aires?

Alejandro Etchecopaz.ª, Miguel Scarpa.^b, Javier Mas.^c, María L. Cuestas.^d 🗶 📧



¹Ministerio de Salud Pública y Bienestar Social, Hospital Nacional, Servicio de Dermatología. Itauguá, Paraguay. ²Ministerio de Salud Pública y Bienestar Social, Programa Nacional de

Control de la Lepra, Dirección General de Vigilancia Sanitaria, Centro de Especialidades Dermatológicas. San Lorenzo, Paraguay

Open Access Case Report

Sporotrichosis Outbreak Due to *Sporothrix brasiliensis* in Domestic Cats in Magallanes, Chile: A One-Health-Approach Study

by 🏖 Pamela Thomson 1.ª ⊡, 😢 Carlos González ².3 [©], 😰 Olivia Blank ⁴, 🕲 Valentina Ramírez ⁴, 😵 Camila del Rio ¹, 😩 Sebastián Santibáñez ¹ and 😢 Pamela Pena ⁴

- ¹ Laboratorio de Microbiología Clínica y Microbioma, Escuela de Medicina Veterinaria, Facultad de Ciencias de la Vida, Universidad Andrés Bello, Santlago 8370134, Chile
- ² Laboratorio de Anatomía e Histopatología, Escuela de Medicina Veterinaria, Facultad de Ciencias de la Vida, Universidad Andrés Bello, Santiago 8370134, Chile
- ³ Laboratorio de Histopatología, CITOVET, Ñuñoa, Santiago 7750538, Chile
- 4 Clínica Veterinaria Timaukel, Punta Arenas 6210648, Chile
- * Author to whom correspondence should be addressed.

J. Fungi 2023, 9(2), 226; https://doi.org/10.3390/jof9020226

 Supert Feline and/or human S. brasiliensis cases reported

A One Health approach in needed for controlling cattransmitted sporotrichosis

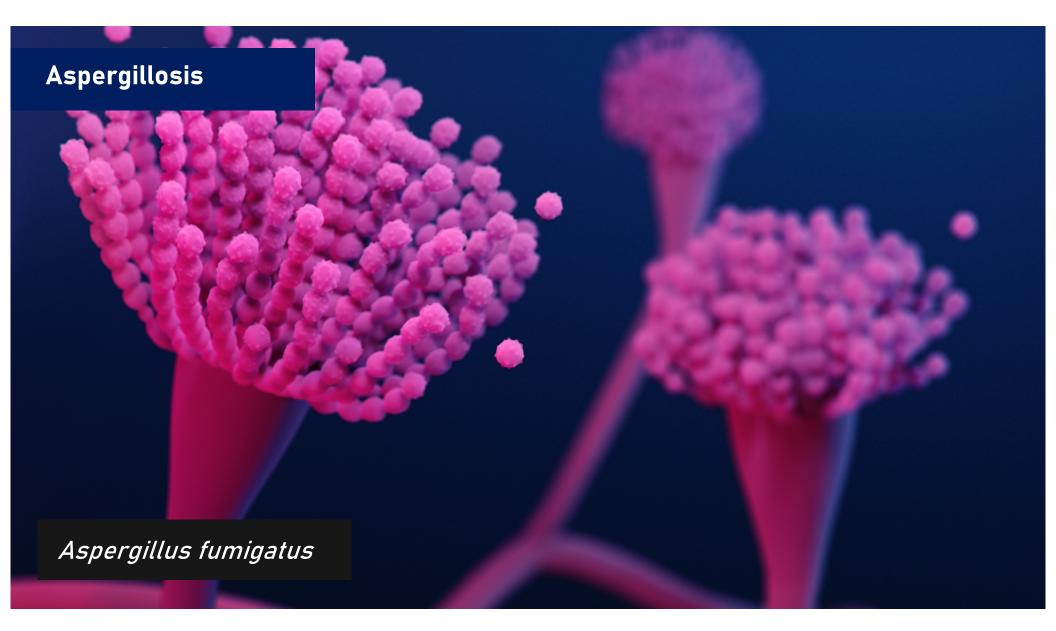
- Veterinarians
- Clinicians
- Microbiologists
- Epidemiologists
- Border health

THINK FUNGUS. SAVE LIVES.

Some fungal infections can look like other illnesses. Early diagnosis and proper treatment are essential.

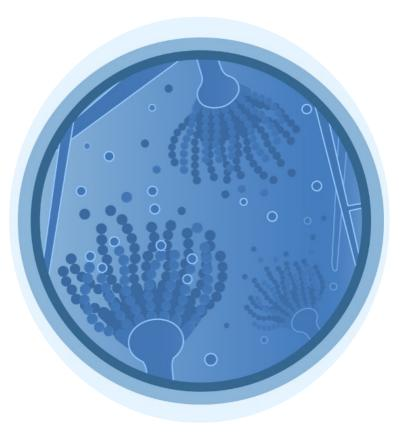


One Health and Fungal Diseases | Fungal Diseases | CDC

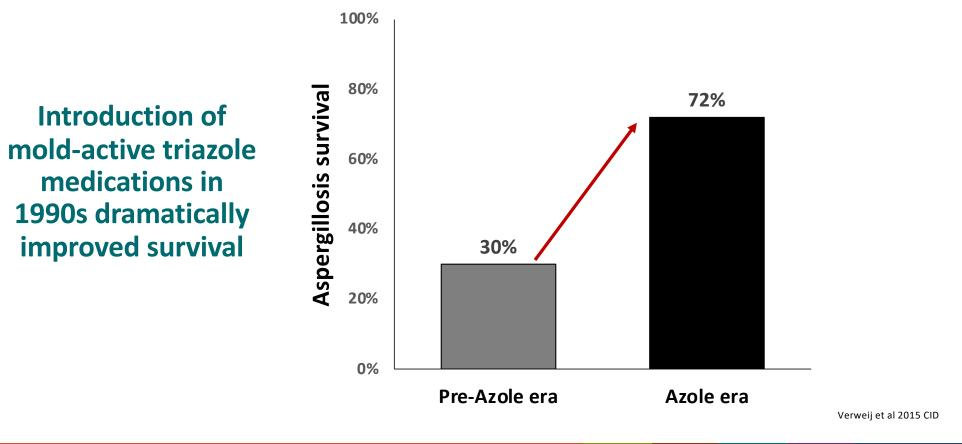


Background on Aspergillosis

- Rare fungal infection via lung
- Affects severely immunocompromised people (e.g., stem cell transplant, hematologic malignancy)

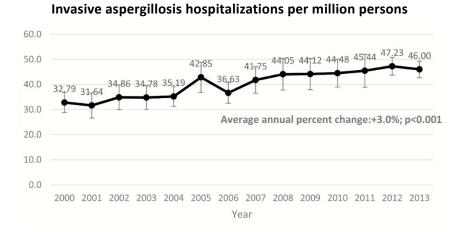


Trizole antifungals are critical for treating aspergillosis and saving lives



BUT actually, infections may not be so rare: Burden of invasive aspergillosis is substantial and undercounted

- Until recently, no public health surveillance
- Best estimates come from administrative data:
 - ~15,000 hospitalizations/year
 - ~800 deaths/year
- But these are likely massive underestimates
 - Underdiagnosis
 - Undercoding



Benedict K, et al. Clin Infect Dis. 2019 Rayens E, et al. Clin Infect Dis. 2021 Vallabhaneni, et al. Open Forum Infectious Diseases 2017.

Aspergillosis is one of the most common missed diagnoses in the ICU, based on autopsy studies

BMJ Quality & Safety

Diagnostic errors in the intensive care unit: a systematic review of autopsy studies

- 8% of autopsied ICU deaths involved a potentially lethal missed diagnosis
- Most common: "pulmonary embolism, myocardial infarction, pneumonia, and aspergillosis"

Winters B. BMJ Qual & Safety. 2012.

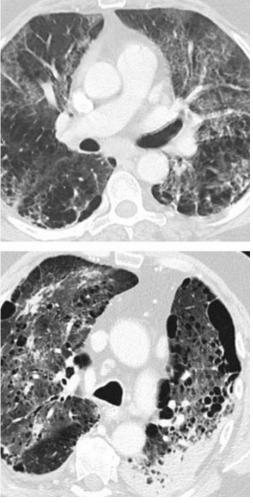
Increasingly identified in nonimmunocompromised populations, including those with influenza and COVID-19

THE LANCET Respiratory Medicine

Invasive aspergillosis in patients admitted to the intensive care unit with severe influenza: a retrospective cohort study

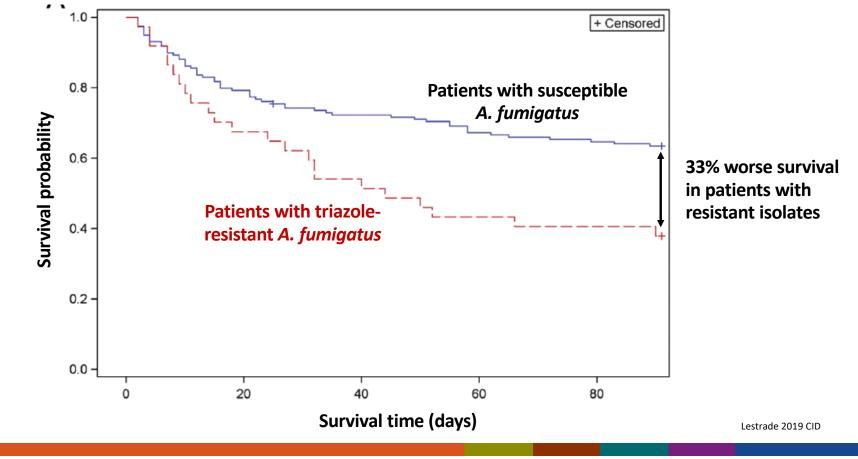
EMERGING INFECTIOUS DISEASES®

COVID-19-Associated Pulmonary Aspergillosis, March-August 2020



Koehler P, et al. Mycoses. 2020

Emerging triazole resistance kills patients and sends us back to the pre-azole era



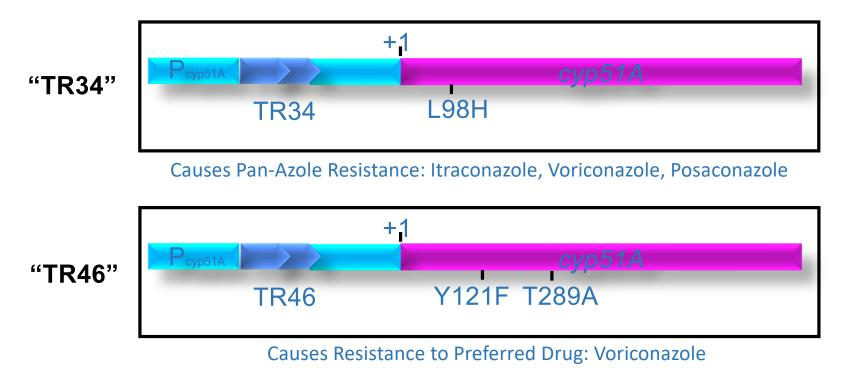
Since clinical use of mold-active azole use began in 1990s, resistance was periodically observed in patients on long-term therapy



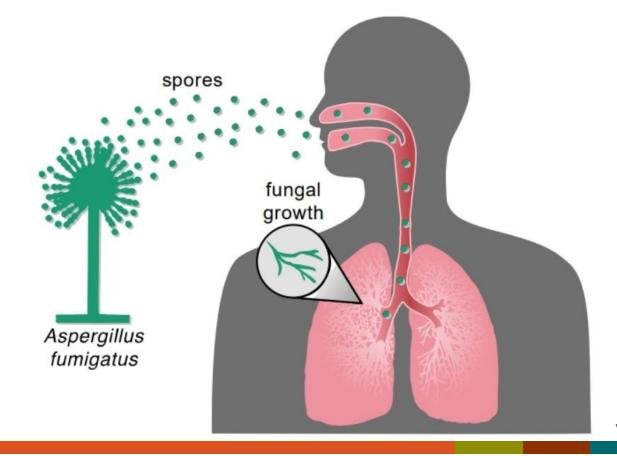
• Many different mutations lead to azole resistance

https://www.cdc.gov/fungal/diseases/aspergillosis/azole-resistant-aspergillus.html

A concerning puzzle: two genotypes emerge in late 1990s/early 2000s, primarily in patients without triazole treatment (not the long term therapy patients)



Patients inhale A. fumigatus that is already azole resistant

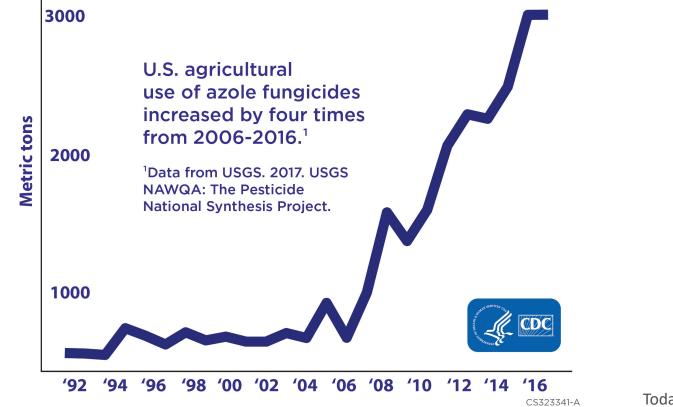


Steenwyk JL, et al. bioRxiv. 2020 Van der Linden JWM, et al. Emerg Infect Dis. 2011

Agricultural fungicides are driving drug-resistant Aspergillus fumigatus infections

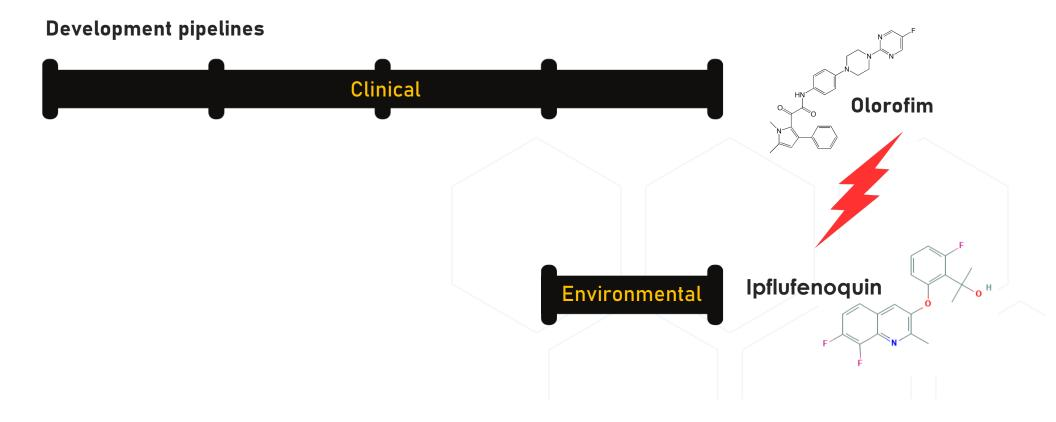


What does environmental triazole fungicide use look like in the United States?



Toda M, et al. Enviro Health Persp. 2021

Promising clinical antifungal effective against azole-resistant aspergillosis shares mechanism of action with recently authorized agricultural fungicide



Hurricanes and Flooding

and the second

Hurricane Katrina - New Orleans, October 2005





- 68% of homes had roof damage with water
- 46% (~100, 000 homes) had visible mold damage
- Immunocompromised population returning to clean homes
- NO INVASIVE DISEASE (small number studied)


Morbidity and Mortality Weekly Report 2006;55:41-4




NASA/NOAA GOES Project











Immunocompromised (high risk) patients

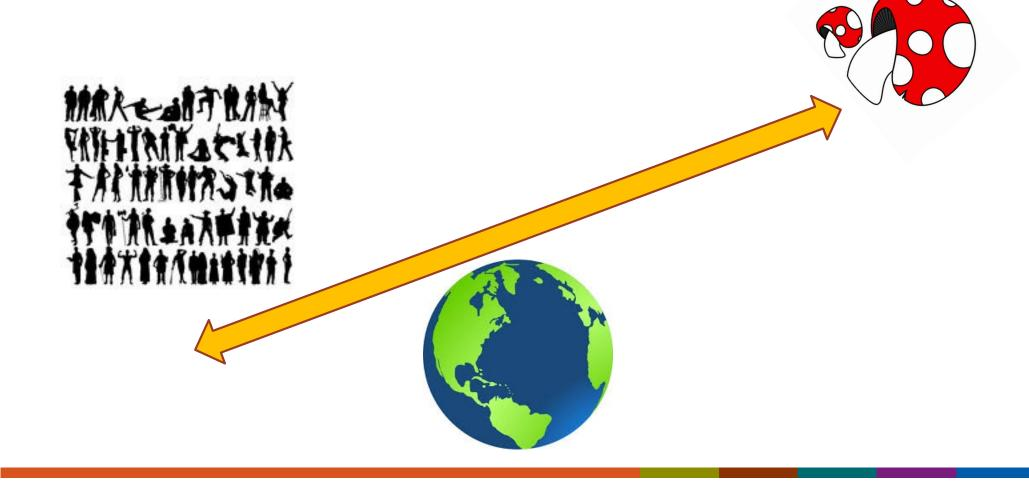


- Inhalation
- Lung and sinuses
- High mortality rate



Final Thoughts

Environmental changes?







More population at risk Pancreatic Head / Neck Cervical Kidney Testicular Uterine Prostate Lung Leukemia Melanoma Brain Childhood Lymphoma Liver Colon Stomach Ovarian Breast Cancer

Fungal Biology

María Guadalupe Frías-De-León Carolina Brunner-Mendoza María del Rocío Reyes-Montes Esperanza Duarte-Escalante *Editors*

The Impact of Climate Change on Fungal Diseases



Thanks

For more information, contact CDC 1-800-CDC-INFO (232-4636) TTY: 1-888-232-6348 www.cdc.gov

THINK FUNGUS. SAVE LIVES.

Some fungal infections can look like other illnesses. Early diagnosis and proper treatment are essential.

www.cdc.gov/fungal

The findings and conclusions in this report are those of the authors and do not necessarily represent the official position of the Centers for Disease Control and Prevention.



| www.webbertraining.com/schedulep1.php | |
|---------------------------------------|--|
| April 2, 2024 | COVID-19's CHALLENGES TO INFECTION CONTROL DOGMA Speaker: Prof. Michael Klompas, Harvard University |
| April 11, 2024 | (<u>FREE Teleclass)</u> LESSONS LEARNED FROM A FAILED IMPLEMENTATION Speaker: Luize Fábrega Juskevicius, University of São Paulo, Brazil |
| April 17, 2024 | (Australasian Teleclass) SOCIAL SCIENCE AND INFECTION PREVENTION AND CONTROL Speaker: Prof. Holly Seale, University of New South Wales School of Population Health, Australia |
| April 25, 2024 | FLEXIBLE ENDOSCOPE REPROCESSING: FOCUS ON CORRECTING KEY WEAKNESSES Speaker: Prof. Michelle Alfa, AlfaMed Consulting, Canada |
| May 3, 2024 | (<u>FREE Teleclass)</u> SPECIAL LECTURE FOR 5 MAY Speaker: Prof. Didier Pittet, University of Geneva Hospitals, Switzerland |

Thanks to Teleclass Education **PATRON SPONSORS**

